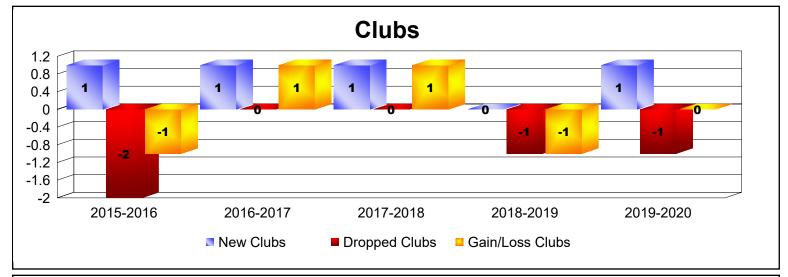
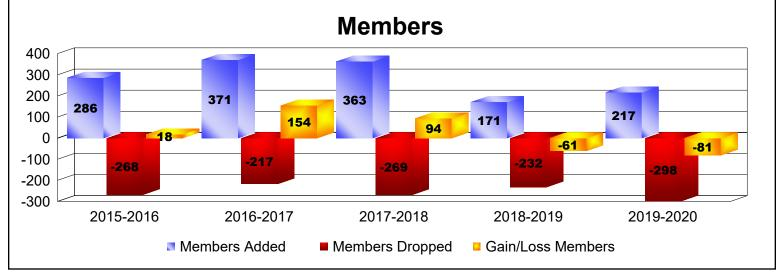
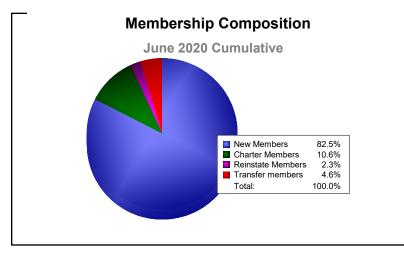
District LD 7

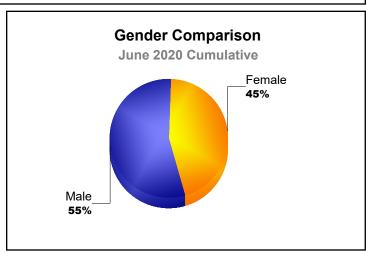
As of June 2020 Cumulative

Year	New Clubs	Dropped Clubs	Gain/ Loss Clubs	New Members	Charter Members	Reinstate Members	Transfer Members	Total Member Added	Total Members Dropped	Gain/ Loss Members
2015-2016	1	-2	-1	235	21	25	5	286	-268	18
2016-2017	1	0	1	293	60	15	3	371	-217	154
2017-2018	1	0	1	327	25	6	5	363	-269	94
2018-2019	0	-1	-1	166	3	0	2	171	-232	-61
2019-2020	1	-1	0	179	23	5	10	217	-298	-81
Average	1	-1	0	240	26	10	5	282	-257	25









MBR0065 Page 1 of 1 7/7/2020 3:39:01AM